UNIVERSIDAD DE CONCEPCIÓN



Centro de Investigación en Ingeniería Matemática ($\mathrm{CI^2MA}$)



An hp finite element adaptive scheme to solve the Laplace model for fluid-solid vibrations

Maria G. Armentano, Claudio Padra, Rodolfo Rodríguez, Mario Scheble

PREPRINT 2009-19

SERIE DE PRE-PUBLICACIONES

An hp finite element adaptive scheme to solve the Laplace model for fluid-solid vibrations

M. G. Armentano^a, C. Padra^b, R. Rodríguez^c, M. Scheble^{b,*}

^a Departamento de Matemática, Facultad de Ciencias Exactas y Naturales, Universidad de Buenos Aires, 1428, Buenos Aires, Argentina
^b Centro Atómico Bariloche, 4800, Bariloche, Argentina
^c Cf²MA, Departamento de Ingeniería Matemática, Universidad de Concepción, Casilla 160-C, Concepción, Chile

Abstract

In this paper we introduce an hp finite element method to solve a two-dimensional fluid-structure spectral problem. This problem arises from the computation of the vibration modes of a bundle of parallel tubes immersed in an incompressible fluid. We prove the convergence of the method and a priori error estimates for the eigenfunctions and the eigenvalues. We define an a posteriori error estimator of the residual type which can be computed locally from the approximate eigenpair. We show its reliability and efficiency by proving that the estimator is equivalent to the energy norm of the error up to higher order terms, the equivalence constant of the efficiency estimate being suboptimal in that it depends on the polynomial degree. We present an hp adaptive algorithm and several numerical tests which show the performance of the scheme, including some numerical evidence of exponential convergence.

Kevwords:

fluid structure interaction, vibration problem, finite elements, hp version, spectral approximation, a posteriori error estimates

1. Introduction

The goal of this paper is to introduce and analyze an hp finite element scheme for solving a fluid-structure interaction problem: the two dimensional Laplace model for fluid-solid vibrations.

In recent decades, the numerical approximation of spectral problems arising in fluid mechanics have received increasing attention (see [1, 2, 3, 4, 5, 6] and the references therein). In particular, the problem considered in this paper, which corresponds to approximating the vibrations of a bundle of tubes immersed in a fluid contained in a rigid cavity, has a considerable importance in nuclear engineering and has been studied for several authors (see, for example, [4, 7, 8]).

It is well known that adaptive procedures based on a posteriori error indicators play nowadays a relevant role in the numerical solution of partial differential equations. In particular, there are several papers concerning the development of a-posteriori error estimates and efficient adaptive schemes for the h-finite element approximation of different eigenvalue problems (see, for example, [9, 10, 11, 12, 13]). There are also some recent references regarding the hp finite element approximation of eigenvalue problems (see, for instance, [18, 19, 20]). However, the bibliography about hp-adaptive schemes for this kind of problems is scarce and mainly focused on electromagnetics (see, for instance, [21, 22] and [23] for a survey on the application of the hp-finite element method to electromagnetism, including eigenvalue problems). On the other hand, the a-posteriori

In this paper we introduce and analyze an hp finite element approximation of the spectral problem described above. We obtain a-priori error estimates and develop an a-posteriori error estimator of the residual type which can be computed locally from the approximate eigenpair. We analyze the equivalence of this estimator with the energy norm of the error. In particular, we prove global reliability and local efficiency estimates, both up to higher order terms, the latter with a constant which depends on the polynomial degree of the element. To the best of the authors' knowledge, simultaneous reliability and efficiency estimates, both with constants independent of the polynomial degree, have not been proved yet for any a posteriori error estimator for hp finite element methods. Nevertheless, the numerical experiments suggest that the proposed error indicator points out correctly the elements with largest error. Following the hp adaptive strategy given in [16], we propose an adaptive algorithm and apply it to different cavities and shapes of tubes. These numerical tests allow us to show the good performance of the error indicator and the adaptive algorithm, including an exponential rate of convergence in terms of the number of degrees of freedom.

The rest of the paper is organized as follows. In Section 2 we introduce the fluid-solid vibration problem. In Section 3 we present the hp finite element approximation and obtain a-priori error estimates. In Section 4 we introduce the a posteriori error estimator and prove its equivalence with the energy norm of the

Email addresses: garmenta@dm.uba.ar (M. G. Armentano), padra@cab.cnea.gov.ar (C. Padra), rodolfo@ing-mat.udec.cl (R. Rodríguez), scheble@cab.cnea.gov.ar (M. Scheble)

error analysis for the hp version of the finite element method still present several challenges, even for source problems (see, for instance, [14, 15, 16, 17] and the references therein). One of the main difficulties in hp-adaptivity arises from the fact that the accuracy can be improved in two different ways, either by subdividing elements or by increasing the polynomial degree.

^{*}Corresponding author.

error. In Section 5 we analyze some numerical aspects concerning the solution of the discrete generalized eigenvalue problem and introduce the adaptive refinement strategy. In Section 6 we report several numerical examples which allow assessing the performance of the adaptive scheme. Finally, we end the paper drawing some conclusions in Section 7.

2. The eigenvalue problem

We consider a coupled system composed of *K* elastically mounted parallel tubes immersed in a fluid inside a rigid cylindrical cavity. Our problem is to determine the vibration modes of the system.

Under reasonable assumptions (see [5]), the problem can be posed in a two-dimensional framework, a planar transverse section of the cylindrical cavity being its domain. Each tube is modeled as a harmonic oscillator with rigidity k and mass m and the fluid is taken as perfectly incompressible with density ρ .

Let $\Omega \subset \mathbb{R}^2$ be the bounded domain occupied by the fluid, which we assume polygonal. Let Γ_0 be its outer boundary and Γ_i , i = 1, ..., K, the interfaces between each tube and the fluid. Let n be the unit outer normal to the boundary of Ω . (See Figure 1.)

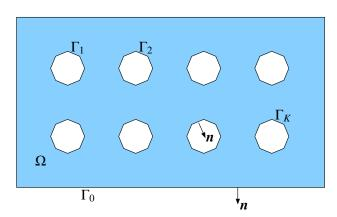


Figure 1: Sketch of the two-dimensional domain

The corresponding eigenvalue problem is the following one, which is known as the *Laplace Model* for fluid-solid vibrations [4, 5, 8]:

Find $\omega > 0$ (the vibration frequency) and $u \neq 0$ (the fluid pressure) such that

$$\begin{cases} \Delta u = 0 & \text{in } \Omega, \\ \frac{\partial u}{\partial n} = 0 & \text{on } \Gamma_0, \\ \frac{\partial u}{\partial n} = \frac{\rho \omega^2}{k - m\omega^2} \left(\int_{\Gamma_i} u \mathbf{n} \right) \cdot \mathbf{n} & \text{on } \Gamma_i, \quad i = 1, \dots, K. \end{cases}$$
(1)

Let $\lambda := \rho \omega^2 / (k - m\omega^2)$ and $\mathscr{V} := H^1(\Omega) / \mathbb{R}$ endowed with the H^1 -seminorm, which is a norm on \mathscr{V} . The variational problem associated with (1) reads as follows:

Find λ and $u \in \mathcal{V}$ satisfying

$$\begin{cases} a(u,v) = \lambda b(u,v) & \forall v \in \mathcal{V}, \\ b(u,u) = 1, \end{cases}$$
 (2)

where

$$a(u, v) := \int_{\Omega} \nabla u \cdot \nabla v$$
 and $b(u, v) := \sum_{i=1}^{K} \left(\int_{\Gamma_i} u \mathbf{n} \right) \cdot \left(\int_{\Gamma_i} v \mathbf{n} \right)$

are continuous symmetric bilinear forms on \mathcal{V} , elliptic the former and non-negative the latter (i.e., $b(v, v) \ge 0 \ \forall v \in \mathcal{V}$).

The solution to (2) is given by a sequence of exactly 2K pairs (λ_j, u_j) , with positive eigenvalues that we assume to be increasingly ordered: $0 < \lambda_1 \le \cdots \le \lambda_{2K}$ (see [5, Section II.2.1]). Associated to each one there is an eigenfunction $u_j \in \mathcal{V}$, such that $\{u_1, \ldots, u_{2K}\}$ is a linearly independent set.

3. Finite element approximation and a-priori error estimates

In this section we introduce an hp finite element method for the spectral problem described in the previous section, prove its convergence and obtain a-priori error estimates for the eigenfunctions and the eigenvalues.

Let $\{\mathcal{T}_h\}$ be a family of triangulations of Ω such that any two triangles in \mathcal{T}_h share at most a vertex or an edge. Let h stand for the mesh-size; namely, $h := \max_{T \in \mathcal{T}_h} h_T$, with h_T being the diameter of the triangle T. We assume that the family of triangulations $\{\mathcal{T}_h\}$ satisfies a minimum angle condition and, consequently, there exists a constant $\sigma > 0$ such that $h_T/r_T \le \sigma$, where r_T is the diameter of the largest circle contained in T.

We associate with each element $T \in \mathcal{T}_h$ a (maximal) polynomial degree $p_T \in \mathbb{N}$. We assume that the polynomial degrees of neighboring elements are comparable, i.e., there exists a constant $\gamma > 0$ such that

$$\gamma^{-1}p_T \le p_{T'} \le \gamma p_T \qquad \forall T, T' \in \mathcal{T}_h \text{ with } T \cap T' \ne \emptyset.$$
 (3)

We denote $p := \{p_T\}_{T \in \mathcal{T}_h}$, the family of polynomial degrees.

Throughout the paper, we will denote by C a generic positive constant, not necessarily the same at each occurrence, which may depend on the mesh and the degree of the polynomials, only through the parameters σ and γ , respectively.

We define the finite element space as follows:

$$\mathcal{V}_h^{\boldsymbol{p}} := \left\{ v \in \mathcal{V} : \ v|_T \in \mathcal{P}_{p_T} \ \forall T \in \mathcal{T}_h \right\},\,$$

where \mathscr{P}_k denotes the space of polynomials of degree at most k. Notice that the definition of \mathscr{V}_h^p allows for different maximal polynomial degrees on each edge of any triangle. Therefore, the space $\left\{v|_T: v \in \mathscr{V}_h^p\right\}$ does not necessarily coincides with \mathscr{P}_{p_T} . However, there exists $p_T' \leq p_T$ such that

$$\mathscr{P}_{p_T'} \subset \left\{ v|_T : \ v \in \mathscr{V}_h^{\mathbf{p}} \right\} \subset \mathscr{P}_{p_T} \tag{4}$$

and $p_T/p_T' \le \gamma$ because of assumption (3).

The discrete eigenvalue problem associated with (2) is the following:

Find λ_h and $u_h \in \mathcal{V}_h^{\mathbf{p}}$ satisfying

$$\begin{cases} a(u_h, v_h) = \lambda_h b(u_h, v_h) & \forall v_h \in \mathcal{V}_h^{p}, \\ b(u_h, u_h) = 1. \end{cases}$$
 (5)

This problem reduces to a generalized matrix eigenvalue problem. The theory in [5, Section II.2.1] holds also in this case and allows proving that this discrete problem attains 2K positive eigenvalues, which we assume increasingly ordered: $0 < \lambda_{h1} \le \cdots \le \lambda_{h2K}$. Associated with each one, there is an eigenfunction $u_{hj} \in \mathcal{V}_h^p$, such that $\{u_{h1}, \ldots, u_{h2K}\}$ is a linearly independent set.

Our first goal is to prove that the solutions of the discrete eigenvalue problem (5) converge to those of of the spectral problem (2). To do this, we will apply the classical spectral approximation theory from [24]. With this purpose, we introduce the bounded linear operators T, $T_p^p: \mathcal{V} \to \mathcal{V}$ defined by

$$\begin{cases} f \in \mathcal{V} \longmapsto Tf \in \mathcal{V}, \\ a(Tf, v) = b(f, v) & \forall v \in \mathcal{V}, \end{cases}$$
 (6)

$$\begin{cases} f \in \mathcal{V} \longmapsto T_h^p f \in \mathcal{V}_h^p \subset \mathcal{V}, \\ a(T_h^p f, v_h) = b(f, v_h) & \forall v_h \in \mathcal{V}_h^p. \end{cases}$$
 (7)

The non-zero eigenvalues of T and T_h^p are the reciprocals of the eigenvalues of (2) and (5), respectively.

On the other hand, from the standard a priori estimate for the Neumann problem (see [25]), we know that the solution to problem (6) satisfies

$$Tf \in H^{1+r}(\Omega) \tag{8}$$

for all $r < \frac{\pi}{\theta}$, where θ is the largest reentrant angle of Ω and

$$||Tf||_{H^{1+r}(\Omega)/\mathbb{R}} \le C |f|_{H^1(\Omega)}.$$
 (9)

Consequently, the eigenfunctions of problem (2) also satisfy $u \in H^{1+r}(\Omega)$ for all $r < \frac{\pi}{\theta}$. Let us remark that for a polygonal domain Ω with at least one interface Γ_i , necessarily $\theta > \pi$ and consequently $\frac{1}{2} < \frac{\pi}{\theta} < 1$.

Let $p := \min p$. The following proposition implies the convergence of T_h^p to T in norm as h goes to 0 or p goes to ∞ .

Lemma 3.1. For $r < \frac{\pi}{\theta}$, there exists a positive constant C such that, for all $f \in \mathcal{V}$,

$$\left|Tf - T_h^p f\right|_{H^1(\Omega)} \le C \left(\frac{h}{p}\right)^r |f|_{H^1(\Omega)}.$$

Proof. Since a is \mathcal{V} -elliptic and $\mathcal{V}_h^{\mathbf{p}} \subset \mathcal{V}$, Cea's Lemma implies that, for all $f \in \mathcal{V}$,

$$\left|Tf-T_h^{p}f\right|_{H^1(\Omega)}\leq \left|Tf-\Pi_h^{p}(Tf)\right|_{H^1(\Omega)},$$

where Π_h^p denotes the \mathcal{V}_h^p -Lagrange interpolation operator (which is well defined because $Tf \in H^{1+r}(\Omega)$, with r > 1/2).

In its turn, by using standard hp error estimates (see [26]) we obtain

$$\begin{split} \left| Tf - \Pi_{h}^{p}(Tf) \right|_{H^{1}(\Omega)}^{2} &\leq C \sum_{T \in \mathscr{T}_{h}} \left(\frac{h_{T}}{p_{T}'} \right)^{2r} \| Tf \|_{H^{1+r}(T)/\mathbb{R}}^{2} \\ &\leq C \left(\frac{h}{p} \right)^{2r} \| Tf \|_{H^{1+r}(\Omega)/\mathbb{R}}^{2} \,, \end{split}$$

where p'_T is as defined in (4). Thus, the result follows from (9).

As a consequence of the classical spectral approximation theory (see [24]) the eigenvalues and eigenfunctions of problem (5) converge to those of problem (2) as $h \to 0$ or $p \to \infty$. From now on, for simplicity, we restrict our attention to a simple eigenvalue λ_j of problem (2) with corresponding eigenfunction u_j . Then, the j-th eigenvalue of problem (5), λ_{hj} , converges to λ_j and the corresponding eigenfunction u_{hj} can be chosen so that u_{hj} converges to u_j , too.

In what follows we will adapt the techniques introduced in [27, Section 6.4] to obtain a priori error estimates for the approximate eigenvalues and eigenfunctions. Let us remark that we cannot use directly the results from this reference because the bilinear form b is not an inner product in our case.

Since the number of eigenvalues is finite (2K), the convergence of the discrete eigenvalues stated above immediately implies that there exist $h_0 > 0$ and $p_0 \in \mathbb{N}$ such that, if $h \le h_0$ or $p \ge p_0$, then $\lambda_{hi} \ne \lambda_j$ for all $i \ne j$, $1 \le i \le 2K$. In such a case, we are allowed to define

$$\rho_{hj} := \max_{\substack{1 \le i \le 2K \\ i \ne j}} \frac{\lambda_j}{\left| \lambda_{hi} - \lambda_j \right|}.$$

Let P_h^p denote the $\mathscr V$ -elliptic projection onto $\mathscr V_h^p$ defined for any $w\in\mathscr V$ by

$$P_h^{\mathbf{p}} w \in \mathcal{V}_h^{\mathbf{p}} : \qquad a(P_h^{\mathbf{p}} w - w, v_h) = 0 \qquad \forall v_h \in \mathcal{V}_h^{\mathbf{p}}. \tag{10}$$

The following lemma extends to our problem the results from [27, Lemma 6.4-3].

Lemma 3.2. There exist $h_0 > 0$ and $p_0 \in \mathbb{N}$ such that, if $h \le h_0$ or $p \ge p_0$, then the discrete eigenfunction u_{hj} can be chosen so that

$$b(u_j - u_{hj}, u_j - u_{hj})^{1/2} \le 2\left(1 + \rho_{hj}\right)b(u_j - P_h^p u_j, u_j - P_h^p u_j)^{1/2}.$$
(11)

Proof. We do not include the whole proof, since it follows closely the arguments used in [27] to prove Lemma 6.4-3. The main difference is that, in our case, the set of discrete eigenfunctions $\{u_{h1}, \ldots, u_{h2K}\}$ is not a basis of \mathcal{V}_h^P . However, this linearly independent set can be chosen such that $b(u_{hi}, u_{hj}) = \delta_{ij}$, $1 \le i, j \le 2K$, and it can be completed to a basis $\{u_{h1}, \ldots, u_{hN}\}$ $(N := \dim \mathcal{V}_h^P)$, with the added basis functions satisfying

$$b(u_{hj}, v_h) = 0$$
 $\forall v_h \in \mathcal{V}_h^{\mathbf{p}}, \quad j = 2K + 1, \dots, N.$

Therefore, $b(u_{hi}, u_{hj}) = 0$ if $i \neq j, 1 \leq i, j \leq N$. Using this basis, the proof of Lemma 6.4-3 from [27] can be conveniently adapted to obtain (11).

Now we are in a position to prove the following a priori error estimates.

Proposition 3.1. For all $r < \frac{\pi}{\theta}$, there exist positive constants C and κ , such that, if $\frac{h}{p} < \kappa$, then

$$\left| u_j - u_{hj} \right|_{H^1(\Omega)} \le C \left(\frac{h}{p} \right)^r, \tag{12}$$

$$b(u_j - u_{hj}, u_j - u_{hj})^{1/2} \le C \left(\frac{h}{p}\right)^r |u_j - u_{hj}|_{H^1(\Omega)},$$
 (13)

$$\left|\lambda_{j} - \lambda_{hj}\right| \le C \left|u_{j} - u_{hj}\right|_{H^{1}(\Omega)}^{2}.$$
 (14)

Proof. The estimate (12) is a direct consequence of Lemma 3.1 and the classical spectral approximation theory (see [24]).

To prove (13), we use Lemma 3.2 and a duality argument to estimate the right-hand side of (11). Let $\varphi \in \mathscr{V}$ be the solution to

$$a(\psi, \varphi) = b(\psi, u_j - P_h^p u_j) \qquad \forall \psi \in \mathcal{V}.$$
 (15)

Hence, φ satisfies

$$\begin{cases} \Delta \varphi = 0 & \text{in } \Omega, \\ \frac{\partial \varphi}{\partial n} = 0 & \text{on } \Gamma_0, \\ \frac{\partial \varphi}{\partial n} = \boldsymbol{c}_i \cdot \boldsymbol{n} & \text{on } \Gamma_i, \quad i = 1, \dots, K, \end{cases}$$

with $c_i := \int_{\Gamma_i} (u_j - P_h^p u_j) \mathbf{n}$. The same arguments leading to (8)-(9) allow us to conclude that $\varphi \in H^{1+r}(\Omega)$ and

$$\|\varphi\|_{H^{1+r}(\Omega)/\mathbb{R}} \le C \left(\sum_{i=1}^{K} |c_i|^2 |\Gamma_i| \right)^{1/2} \le Cb(u_j - P_h^{\mathbf{p}} u_j, u_j - P_h^{\mathbf{p}} u_j)^{1/2},$$
(16)

where, for the first inequality, we have used on each straight segment γ of Γ_i that $\|\boldsymbol{c}_i \cdot \boldsymbol{n}\|_{H^{1/2}(\gamma)}^2 = \|\boldsymbol{c}_i \cdot \boldsymbol{n}\|_{L^2(\gamma)}^2 \le |\boldsymbol{c}_i|^2 |\gamma|$, because $\boldsymbol{c}_i \cdot \boldsymbol{n}$ is constant on γ .

Taking $\psi = u_i - P_h^p u_i$ in (15) and using (10), we obtain

$$b(u_{j} - P_{h}^{p}u_{j}, u_{j} - P_{h}^{p}u_{j}) = a(u_{j} - P_{h}^{p}u_{j}, \varphi)$$

$$= a(u_{j} - P_{h}^{p}u_{j}, \varphi - \Pi_{h}^{p}\varphi)$$

$$\leq \left|u_{j} - P_{h}^{p}u_{j}\right|_{H^{1}(\Omega)} \left|\varphi - \Pi_{h}^{p}\varphi\right|_{H^{1}(\Omega)},$$

$$(17)$$

where, once more, Π_h^p denotes the \mathcal{V}_h^p -Lagrange interpolation operator. Now, using again standard hp error estimates (see [26]), we have

$$\left|\varphi - \Pi_h^p \varphi\right|_{H^1(\Omega)} \le C \left(\frac{h}{p}\right)^r \|\varphi\|_{H^{1+r}(\Omega)/\mathbb{R}}.$$
 (18)

Then, (13) follows from (11), (17), (18) and (16), together with the inequality $|u_j - P_h^p(u_j)|_{H^1(\Omega)} \le |u_j - u_{hj}|_{H^1(\Omega)}$, which holds because P_h^p is the projector onto \mathscr{V}_h^p .

Finally (14) follows from (12), (13) and the well known identity (see, for instance, Lemma 9.1 from [24])

$$\lambda_{hi} - \lambda_i = a(u_{hi} - u_i, u_{hi} - u_i) - \lambda_i b(u_{hi} - u_i, u_{hi} - u_i).$$

Thus we conclude the proof.

4. A posteriori error estimator

In this section we introduce an a posteriori estimator for the error in the energy norm of the approximate eigenfunction and prove its reliability and efficiency. From now on we drop the subindex j in λ_j , λ_{hj} , u_j and u_{hj} .

We introduce some notation that we will use in the definition and analysis of the error estimator. For any $T \in \mathcal{T}_h$ let \mathcal{E}_T denote the set of edges of T and $\mathcal{E} := \bigcup_{T \in \mathcal{T}_h} \mathcal{E}_T$. We decompose \mathcal{E} in disjoint sets $\mathcal{E}_{\Gamma_i} := \{\ell \in \mathcal{E} : \ell \subset \Gamma_i\}, \ 0 \leq i \leq K$, and $\mathcal{E}_{\Omega} := \mathcal{E} \setminus \bigcup_{i=0}^K \mathcal{E}_{\Gamma_i}$.

For each $\ell \in \mathscr{E}_{\Omega}$ we choose a unit normal vector \mathbf{n}_{ℓ} and denote the two triangles sharing this edge $T_{\rm in}$ and $T_{\rm out}$, with \mathbf{n}_{ℓ} pointing outwards $T_{\rm in}$. For $v_h \in \mathscr{V}_h$ we set

$$\left\| \frac{\partial v_h}{\partial n} \right\|_{\ell} := \nabla \left(v_h|_{T_{\text{out}}} \right) \cdot \boldsymbol{n}_{\ell} - \nabla \left(v_h|_{T_{\text{in}}} \right) \cdot \boldsymbol{n}_{\ell},$$

which corresponds to the jump of the normal derivative of v_h across the edge ℓ . Notice that this value is independent of the chosen direction of the normal vector n_{ℓ} .

From (2) and (5), we know that for any $v_h \in \mathcal{V}_h^{\mathbf{p}}$ the error $e := u - u_h$ satisfies

$$\int_{\Omega} \nabla e \cdot \nabla v_h = \sum_{i=1}^{K} \left(\lambda \int_{\Gamma_i} u \boldsymbol{n} - \lambda_h \int_{\Gamma_i} u_h \boldsymbol{n} \right) \cdot \left(\int_{\Gamma_i} v_h \boldsymbol{n} \right). \tag{19}$$

On the other hand, for any $v \in \mathcal{V}$, using (2) and integrating by parts we obtain

$$\int_{\Omega} \nabla e \cdot \nabla v = \sum_{i=1}^{K} \lambda \left(\int_{\Gamma_{i}} u \mathbf{n} \right) \cdot \left(\int_{\Gamma_{i}} v \mathbf{n} \right) + \sum_{T \in \mathcal{T}_{h}} \int_{T} \Delta u_{h} v + \sum_{T \in \mathcal{T}_{h}} \int_{\partial T} \frac{\partial u_{h}}{\partial n} v.$$

Hence, defining for each edge $\ell \in \mathscr{E}$

$$J_{\ell} := \begin{cases} \frac{1}{2} \left[\left[\frac{\partial u_h}{\partial n} \right] \right]_{\ell}, & \ell \in \mathcal{E}_{\Omega}, \\ \frac{\partial u_h}{\partial n}, & \ell \in \mathcal{E}_{\Gamma_0}, \\ \frac{\partial u_h}{\partial n} - \left(\int_{\Gamma_i} \lambda_h u_h \boldsymbol{n} \right) \cdot \boldsymbol{n}, & \ell \in \mathcal{E}_{\Gamma_i}, \quad i = 1, \dots, K, \end{cases}$$

straightforward computations allow us to write, for all $v \in \mathcal{V}$,

$$\int_{\Omega} \nabla e \cdot \nabla v = \sum_{T \in \mathscr{T}_h} \left(\int_{T} \Delta u_h v + \sum_{\ell \in \mathscr{E}_T} \int_{\ell} J_{\ell} v \right) + \sum_{i=1}^{K} \left(\lambda \int_{\Gamma_i} u \boldsymbol{n} - \lambda_h \int_{\Gamma_i} u_h \boldsymbol{n} \right) \cdot \left(\int_{\Gamma_i} v \boldsymbol{n} \right). \tag{20}$$

For each element $T \in \mathcal{T}_h$, we define the local error indicator η_T by

$$\eta_T^2 := \frac{h_T^2}{p_T^2} \|\Delta u_h\|_{L^2(T)}^2 + \sum_{\ell \in \mathscr{E}_T} \frac{|\ell|}{p_\ell} \|J_\ell\|_{L^2(\ell)}^2, \tag{21}$$

with $p_{\ell} := \max \{ p_T : \ell \in \mathcal{E}_T \}$, and the global error estimator η_{Ω} by

$$\eta_{\Omega}^2 := \sum_{T \in \mathscr{T}_b} \eta_T^2.$$

To compare the error and the estimator we will use an hp-Clément interpolation operator $I_h^p: \mathcal{V} \to \mathcal{V}_h^p$ defined in [16]. In this reference it is shown that this operator satisfies the following error estimates:

$$\left\| u - I_h^{\mathbf{p}} u \right\|_{L^2(T)} \le C \frac{h_V}{p_V} |u|_{H^1(\omega_V^4)} \qquad \forall T \in \mathscr{T}_h: \ T \subset \omega_V^1, \ (22)$$

$$\left\| u - I_h^{\mathbf{p}} u \right\|_{L^2(\ell)} \le C \left(\frac{h_V}{p_V} \right)^{\frac{1}{2}} |u|_{H^1(\omega_V^4)} \qquad \forall \ell \in \mathcal{E}_V, \tag{23}$$

where, for each vertex V of the triangulation \mathcal{T}_h ,

$$\begin{aligned} \omega_V^0 &:= \{V\}, \\ \omega_V^j &:= \bigcup \left\{ T \in \mathscr{T}_h : \ T \cap \omega_V^{j-1} \neq \emptyset \right\}, \quad j \geq 1, \\ h_V &:= \max \left\{ h_T : \ V \text{ is a vertex of } T \right\}, \\ p_V &:= \max \left\{ p_T + 1 : \ V \text{ is a vertex of } T \right\}, \\ \mathscr{E}_V &:= \left\{ \ell \in \mathscr{E} : V \text{ is an endpoint of } \ell \right\}. \end{aligned}$$

We observe in the estimates above that the subdomain ω_V^4 is larger than the one appearing in the error estimates for the classical *h*-Clément interpolant. However this will only affect the size of the constants in the estimates.

The following theorem provides an upper bound for the error, which proves the reliability of the error estimator up to higher order terms.

Theorem 4.1. There exists a positive constant C such that

$$|e|_{H^1(\Omega)} \leq C \left[\eta_\Omega + \left(\frac{h}{p}\right)^{2r} |e|_{H^1(\Omega)} \right].$$

Proof. By using the error equations (19) with $v_h = I_h^p e$ and (20) with $v = e - I_h^p e$, we obtain

$$\begin{aligned} |e|_{H^{1}(\Omega)}^{2} &= \int_{\Omega} \nabla e \cdot \nabla \left(e - I_{h}^{p} e \right) + \int_{\Omega} \nabla e \cdot \nabla \left(I_{h}^{p} e \right) \\ &= \sum_{T \in \mathcal{T}_{h}} \left[\int_{T} \Delta u_{h} \left(e - I_{h}^{p} e \right) + \sum_{\ell \in \mathcal{E}_{T}} \int_{\ell} J_{\ell} \left(e - I_{h}^{p} e \right) \right] \\ &+ \sum_{i=1}^{K} \left(\lambda \int_{\Gamma_{i}} u \boldsymbol{n} - \lambda_{h} \int_{\Gamma_{i}} u_{h} \boldsymbol{n} \right) \cdot \left(\int_{\Gamma_{i}} e \boldsymbol{n} \right). \end{aligned}$$

Next, we estimate separately the two terms on the right hand side above

For each $T \in \mathcal{T}_h$, let V_T be one of the vertices of T and for each edge $\ell \in \mathcal{E}$ let V_ℓ be one of the endpoints of ℓ . Then, by using the Cauchy-Schwartz inequality, (22), (23), the definition of η_{Ω} and the fact that the triangulation satisfies the minimum

angle condition and (3), we obtain

$$\begin{split} \sum_{T \in \mathcal{T}_h} \left[\int_T \Delta u_h \left(e - I_h^p e \right) + \sum_{\ell \in \mathcal{E}_T} \int_\ell J_\ell \left(e - I_h^p e \right) \right] \\ & \leq C \sum_{T \in \mathcal{T}_h} \left[\frac{h_{V_T}}{p_{V_T}} \left\| \Delta u_h \right\|_{L^2(T)} |e|_{H^1(\omega_{V_T}^4)} \right. \\ & + \sum_{\ell \in \mathcal{E}_T} \left(\frac{h_{V_\ell}}{p_{V_\ell}} \right)^{\frac{1}{2}} \left\| J_\ell \right\|_{L^2(\ell)} |e|_{H^1(\omega_{V_\ell}^4)} \right] \\ & \leq C \eta_{\mathcal{O}} \left| e \right|_{H^1(\Omega)}. \end{split}$$

On the other hand, since b(u, u) = 1 and $b(u_h, u_h) = 1$, we have

$$\sum_{i=1}^{K} \left(\lambda \int_{\Gamma_{i}} u \boldsymbol{n} - \lambda_{h} \int_{\Gamma_{i}} u_{h} \boldsymbol{n} \right) \cdot \left(\int_{\Gamma_{i}} e \boldsymbol{n} \right)$$

$$= \lambda b(u, u) - (\lambda + \lambda_{h}) b(u, u_{h}) + \lambda_{h} b(u_{h}, u_{h})$$

$$= (\lambda + \lambda_{h}) - (\lambda + \lambda_{h}) b(u, u_{h})$$

$$= \frac{\lambda + \lambda_{h}}{2} b(u - u_{h}, u - u_{h})$$

$$\leq C \left(\frac{h}{p} \right)^{2r} |e|_{H^{1}(\Omega)}^{2},$$

where we have used (13) for the last inequality. Thus we conclude the proof. $\hfill\Box$

In order to guarantee that the error indicator is efficient to guide an adaptive refinement scheme, our next goal is to prove that η_T is bounded by the H^1 norm of the error on a neighborhood of T, up to higher order terms.

For $T \in \mathcal{T}_h$, let b_T be the standard cubic bubble given by

$$b_T := \left\{ \begin{array}{ll} \lambda_1^T \lambda_2^T \lambda_3^T, & & \text{in } T, \\ 0, & & \text{in } \Omega \setminus T, \end{array} \right.$$

where λ_1^T , λ_2^T and λ_3^T denote the barycentric coordinates of T.

For $\ell \in \mathscr{E}_{\Omega}$, we denote by T_1 and T_2 the two triangles sharing ℓ and we enumerate the vertices of T_1 and T_2 so that the vertices of ℓ are numbered first. Then we consider the piecewise quadratic edge bubble function b_{ℓ} defined by

$$b_{\ell} := \left\{ \begin{array}{ll} \lambda_1^{T_i} \lambda_2^{T_i}, & \quad \text{in } T_i, \quad i = 1, 2, \\ 0, & \quad \text{in } \Omega \setminus T_1 \cup T_2. \end{array} \right.$$

The following lemma provides an upper estimate for the first term in the definition of η_T (cf. (21)).

Lemma 4.1. There exists a positive constant C such that

$$\frac{h_T}{p_T} \|\Delta u_h\|_{L^2(T)} \le C p_T |e|_{H^1(T)}. \tag{24}$$

Proof. Using (20) with $v = \Delta u_h b_T \in H_0^1(T) \subset \mathcal{V}$, we obtain

$$\int_{T} (\Delta u_h)^2 b_T = \int_{T} \nabla e \cdot \nabla (\Delta u_h b_T)$$

$$\leq C \frac{p_T}{h_T} |e|_{H^1(T)} \left[\int_{T} (\Delta u_h)^2 b_T \right]^{1/2},$$

where we have applied to $\Delta u_h b_T \in \mathcal{P}_{p_T+1}$, an inverse inequality proved in [16] (see equation (24) from this reference). Hence, using equation (22) from [16], we obtain

$$\|\Delta u_h\|_{L^2(T)} \le C p_T \left[\int_T (\Delta u_h)^2 \, b_T \right]^{1/2} \le C \frac{p_T^2}{h_T} \, |e|_{H^1(T)} \,,$$

from which we conclude the proof.

Next, we prove an upper estimate for the second term in the definition of η_T (cf. (21)).

Lemma 4.2. For all $\delta > 0$, there exists a positive constant C_{δ} such that, if $\ell \in \mathscr{E}_{\Omega} \cup \mathscr{E}_{\Gamma_0}$, then

$$\frac{|\ell|^{1/2}}{p_{\ell}^{1/2}} \|J_{\ell}\|_{L^{2}(\ell)} \le C_{\delta} p_{\ell}^{1+\delta} |e|_{H^{1}(\omega_{\ell})}$$
 (25)

and, if $\ell \in \mathcal{E}_{\Gamma_i}$, $1 \le i \le K$, then

$$\frac{|\ell|^{1/2}}{p_{\ell}^{1/2}} \|J_{\ell}\|_{L^{2}(\ell)} \leq C_{\delta} \left[p_{\ell}^{1+\delta} |e|_{H^{1}(\omega_{\ell})} + p_{\ell}^{\delta} |\ell| \left| \int_{\Gamma_{i}} (\lambda u - \lambda_{h} u_{h}) \mathbf{n} \right| \right], \tag{26}$$

where $\omega_{\ell} := \bigcup \{T \in \mathcal{T}_h : \ell \in \mathcal{E}_T\}.$

Proof. We follow the arguments proposed in [16]. According to Lemma 2.4 from this reference, for all $\beta > 0$ there exists $C_{\beta} > 0$, only depending on β , such that

$$||J_{\ell}||_{L^{2}(\ell)} \le C_{\beta} p_{\ell}^{\beta} \left(\int_{\ell} b_{\ell}^{\beta} J_{\ell}^{2} \right)^{1/2},$$
 (27)

Moreover, using Lemma 2.6 from the same reference ([16]) and standard scaling arguments, we have that for all $\beta > \frac{1}{2}$, there exists another constant $C_{\beta} > 0$, again depending only on β , such that for all $\epsilon > 0$, there exists $v_{\epsilon} \in H_0^1(\omega_{\ell})$ satisfying

$$v_{\epsilon}|_{\ell} = b_{\ell}^{\beta} J_{\ell},\tag{28}$$

$$\|v_{\epsilon}\|_{L^{2}(\omega_{\ell})}^{2} \le C_{\beta}\epsilon |\ell| \int_{\ell} b_{\ell}^{\beta} J_{\ell}^{2}, \tag{29}$$

$$|v_{\epsilon}|_{H^{1}(\omega_{\ell})}^{2} \leq C_{\beta} \left[\epsilon p_{\ell}^{2(2-\beta)} + \epsilon^{-1} \right] \frac{1}{|\ell|} \int_{\ell} b_{\ell}^{\beta} J_{\ell}^{2}. \tag{30}$$

For $\ell \in \mathscr{E}_{\Omega} \cup \mathscr{E}_{\Gamma_0}$, we use (20) with $v = v_{\epsilon}$ to write

$$\int_{\omega_{\ell}} \nabla e \cdot \nabla v_{\epsilon} = \int_{\omega_{\ell}} \Delta u_{h} v_{\epsilon} + \int_{\ell} J_{\ell} v_{\epsilon}.$$

Hence, using (28), (30), (29) and (24), we obtain

$$\begin{split} \int_{\ell} b_{\ell}^{\beta} J_{\ell}^{2} &= \int_{\ell} J_{\ell} v_{\epsilon} \\ &\leq |e|_{H^{1}(\omega_{\ell})} |v_{\epsilon}|_{H^{1}(\omega_{\ell})} + ||\Delta u_{h}||_{L^{2}(\omega_{\ell})} ||v_{\epsilon}||_{L^{2}(\omega_{\ell})} \\ &\leq \frac{C_{\beta}}{|\ell|^{1/2}} \left[\epsilon p_{\ell}^{2(2-\beta)} + \epsilon^{-1} + \epsilon p_{\ell}^{4} \right]^{1/2} |e|_{H^{1}(\omega_{\ell})} \left(\int_{\ell} b_{\ell}^{\beta} J_{\ell}^{2} \right)^{1/2}. \end{split}$$

Choosing $\epsilon = p_{\ell}^{-2}$ in this estimate, we have

$$\left(\int_{\ell} b_{\ell}^{\beta} J_{\ell}^{2}\right)^{1/2} \leq C_{\beta} \frac{p_{\ell}}{|\ell|^{1/2}} |e|_{H^{1}(\omega_{\ell})},$$

from which, taking $\beta = \frac{1}{2} + \delta$ and using (27), we obtain (25). Next, for $\ell \in \mathscr{E}_{\Gamma_i}$, i = 1, ..., K, we use (20) with $v = v_{\epsilon}$ to

Next, for $\ell \in \mathscr{E}_{\Gamma_i}$, i = 1, ..., K, we use (20) with $\nu = \nu_{\epsilon}$ to write

$$\int_{\omega_{\ell}} \nabla e \cdot \nabla v_{\epsilon} = \int_{\omega_{\ell}} \Delta u_{h} v_{\epsilon} + \int_{\ell} J_{\ell} v_{\epsilon} + \left(\int_{\Gamma_{i}} \lambda u \boldsymbol{n} - \int_{\Gamma_{i}} \lambda_{h} u_{h} \boldsymbol{n} \right) \cdot \left(\int_{\ell} v_{\epsilon} \boldsymbol{n}_{\ell} \right).$$

Proceeding as in the previous case, we obtain now

$$\left(\int_{\ell} b_{\ell}^{\beta} J_{\ell}^{2}\right)^{1/2} \leq C_{\beta} \frac{p_{\ell}}{|\ell|^{1/2}} |e|_{H^{1}(\omega_{\ell})} + |\ell|^{1/2} \left| \int_{\Gamma_{i}} (\lambda u - \lambda_{h} u_{h}) \mathbf{n} \right|,$$

from which (26) follows. Thus we conclude the proof.

Now we may conclude the efficiency of the error indicator.

Theorem 4.2. For all $\delta > 0$, there exists a positive constant C_{δ} such that for all $T \in \mathcal{T}_h$, if T has only inner edges (i.e., edges $\ell \in \mathcal{E}_{\Omega}$), then

$$\eta_T \leq C_\delta p_T^{1+\delta} |e|_{H^1(\omega_T)}$$

and, if T has an edge lying on Γ_i , i = 1, ..., K, then

$$\eta_T \leq C_\delta p_T^{1+\delta} \left[|e|_{H^1(\omega_T)} + \frac{h_T}{p_T} \left| \int_{\Gamma_i} (\lambda u - \lambda_h u_h) \mathbf{n} \right| \right],$$

where $\omega_T := \bigcup \{T' : T \text{ and } T' \text{ share an edge} \}.$

Proof. It is an immediate consequence of Lemmas 4.1 and 4.2 and the assumption (3).

Notice that the efficiency estimate above is suboptimal in that the equivalence constant depends on the polynomial degree. In contrast to the case of h refinement, it seems to be an open question whether uniform reliability and efficiency can be achieved for an hp a posteriori estimator. In fact, to the best of the authors' knowledge, proofs of upper and lower bounds both independent of the polynomial degree p have not been reported yet for any hp finite element method. Nevertheless, according to the experiments reported in Section 6, this seems to be just a theoretical issue. Indeed, the degrees achieved in the experiments are not that large, so that the factor $p^{1+\delta}$ can be considered bounded for practical purposes.

Remark 4.1. From Lemmas 4.1 and 4.2, we also obtain for all $\delta > 0$ the following global lower error estimate:

$$\eta_{\Omega} \leq C_{\delta} \left(\max \boldsymbol{p} \right)^{1+\delta} \left(\left| e \right|_{H^{1}(\Omega)}^{2} + \text{h.o.t.} \right)^{1/2},$$

where

h.o.t. :=
$$\frac{1}{p^2} \sum_{i=1}^K \left[\sum_{\ell \in \mathscr{E}_{\Gamma_i}} |\ell|^2 \left| \int_{\Gamma_i} (\lambda u - \lambda_h u_h) \, \boldsymbol{n} \right|^2 \right]$$
$$\leq \frac{2h}{p^2} \sum_{i=1}^K |\Gamma_i| \left[|\lambda|^2 \left| \int_{\Gamma_i} (u - u_h) \, \boldsymbol{n} \right|^2 + |\lambda - \lambda_h|^2 \left| \int_{\Gamma_i} u_h \boldsymbol{n} \right|^2 \right].$$

Thus, from (13), (14) and the fact that $b(u_h, u_h) = 1$, we have

h.o.t.
$$\leq \frac{2h}{p^2} \sum_{i=1}^{K} |\Gamma_i| \left[|\lambda|^2 \left(\frac{h}{p} \right)^{2r} |e|_{H^1(\Omega)}^2 + |e|_{H^1(\Omega)}^4 \right],$$

which is clearly a higher order term as compared with $|e|_{H^1(\Omega)}^2$.

5. Numerical aspects

In this section we analyze numerical aspects concerning the solution of the discrete problem (5) and introduce an adaptive refinement strategy based on the indicators η_T .

5.1. Solution of the generalized eigenvalue problem

The finite element space used for the discretization is $\mathscr{V}_h^p = \mathscr{W}_h^p/\mathbb{R}$ with

$$\mathcal{W}_h^p := \left\{ v \in H^1(\Omega) : \ v|_T \in \mathscr{P}_{p_T} \ \forall T \in \mathscr{T}_h \right\}.$$

We denote by \mathcal{N} the set of nodes of \mathcal{W}_h^P and decompose this set as follows: $\mathcal{N} = \mathcal{N}_1 \cup \mathcal{N}_2$, with \mathcal{N}_1 being the subset of nodes lying on $\bigcup_{i=1}^K \Gamma_i$ and \mathcal{N}_2 the subset of the remaining ones (i.e., those lying either in Ω or on Γ_0). We denote by N_i the number of nodes on \mathcal{N}_i , i = 1, 2.

Let

$$\mathbf{u}_1 := \left(u(P_i) \right)_{P_i \in \mathcal{N}_1} \in \mathbb{R}^{N_1} \quad \text{and} \quad \mathbf{u}_2 := \left(u(P_i) \right)_{P_i \in \mathcal{N}_2} \in \mathbb{R}^{N_2}.$$

To obtain a matrix form of the discrete problem (5), we write

$$\begin{pmatrix} A_{11} & A_{12} \\ A_{21} & A_{22} \end{pmatrix} \begin{pmatrix} u_1 \\ u_2 \end{pmatrix} = \lambda_h \begin{pmatrix} B_{11} & \mathbf{0} \\ \mathbf{0} & \mathbf{0} \end{pmatrix} \begin{pmatrix} u_1 \\ u_2 \end{pmatrix}, \tag{31}$$

with

$$\mathbf{A}_{rs} := \left(a(\beta_i, \beta_j) \right)_{P_i \in \mathcal{N}_r, P_j \in \mathcal{N}_s}, \quad r, s = 1, 2,$$

$$\mathbf{B}_{11} := \left(b(\beta_i, \beta_j) \right)_{P_i, P_j \in \mathcal{N}_1},$$

with $\{\beta_i\}_{P_i \in \mathcal{N}}$ being the nodal basis of $\mathcal{W}_h^{\mathbf{p}}$ (i.e., $\beta_i(P_j) = \delta_{ij}$).

The matrices on the left and right hand sides of (31) are symmetric and positive semi-definite. However, this eigenvalue problem is degenerate because the kernels of both matrices contain the vector $(1, ..., 1)^t \in \mathbb{R}^{N_1 + N_2}$. In fact, problems (5) and (31) are not equivalent, since the former is posed on the quotient space $\mathcal{V}_h^P = \mathcal{W}_h^P/\mathbb{R}$ and the latter on \mathcal{W}_h^P . To obtain a matrix form of (5), it is enough to set to zero one arbitrary component of u_1 or u_2 . This is easily done by deleting in both matrices from (31) the row and the column corresponding to the nodal component set to zero. Then, the resulting generalized eigenvalue problem is well posed because the matrix on the left hand side is symmetric and positive definite.

However, with the aim of reducing the computational cost, we followed an alternative way. First, since the submatrix A_{22} is invertible (indeed, symmetric and positive definite), by eliminating u_2 from (31) we arrive at

$$\left(\mathbf{A}_{11} - \mathbf{A}_{12}\mathbf{A}_{22}^{-1}\mathbf{A}_{21}\right)\mathbf{u}_{1} = \lambda_{h}\mathbf{B}_{11}\mathbf{u}_{1},\tag{32}$$

This problem is equivalent to (31). Moreover, both matrices are again symmetric and positive semi-definite, with a common non-zero vector $(1, \ldots, 1)^t \in \mathbb{R}^{N_1}$ in their kernels. Thus, problem (32) is also degenerate.

Notice that although the matrix on the left hand side of (32) is not sparse, its size is N_1 and, hence, significantly smaller

than the size $N_1 + N_2$ of problem (31). Moreover, in actual computations, the matrix A_{22}^{-1} is not explicitly computed. In fact, the columns of $A_{22}^{-1}A_{12}$ are obtained by solving N_1 linear systems with the same matrix $A_{22} \in \mathbb{R}^{N_2 \times N_2}$, which is sparse, symmetric and positive definite.

As a second step, we compute a complete diagonalization of the matrix B_{11} . As far as the mesh have no triangles with vertices lying on two different Γ_i , this matrix is block diagonal with K full diagonal blocks, the size of each one being the number of nodes lying on each Γ_i . Thus, any standard eigensolver for symmetric matrices (QR, for instance) can be conveniently used for each diagonal block. Since the rank of B_{11} is 2K, as a result of the diagonalization we obtain a diagonal matrix of the form

$$\boldsymbol{D} := egin{pmatrix} \boldsymbol{D}_{11} & \mathbf{0} \\ \mathbf{0} & \mathbf{0} \end{pmatrix} \in \mathbb{R}^{N_1 \times N_1},$$

where $D_{11} := \text{diag}\{\mu_1, \dots, \mu_{2K}\}$, with $\mu_j \neq 0$, $j = 1, \dots, 2K$, and an orthogonal matrix $Q \in \mathbb{R}^{N_1 \times N_1}$ such that $Q^t B_{11} Q = D$.

Let $\mathbf{v} := \mathbf{Q}^t \mathbf{u}_1$ and $\mathbf{S} := \mathbf{Q}^t \left(\mathbf{A}_{11} - \mathbf{A}_{12} \mathbf{A}_{22}^{-1} \mathbf{A}_{21} \right) \mathbf{Q}$. Then, problem (32) is equivalent to the following one:

$$\begin{pmatrix} \mathbf{S}_{11} & \mathbf{S}_{12} \\ \mathbf{S}_{21} & \mathbf{S}_{22} \end{pmatrix} \begin{pmatrix} \mathbf{v}_1 \\ \mathbf{v}_2 \end{pmatrix} = \lambda_h \begin{pmatrix} \mathbf{D}_{11} & \mathbf{0} \\ \mathbf{0} & \mathbf{0} \end{pmatrix} \begin{pmatrix} \mathbf{v}_1 \\ \mathbf{v}_2 \end{pmatrix}.$$

Since S_{22} is invertible, the last step consists in eliminating v_2 from these equations to arrive at

$$(S_{11} - S_{12}S_{22}^{-1}S_{21})v_1 = \lambda_h D_{11}v_1,$$

which is a generalized eigenvalue problem of size 2K, with both matrices symmetric and D_{11} diagonal and positive definite. Thus, this is a well posed (and small) problem that can be efficiently solved by any standard eigensolver. Finally, the eigenvectors of (31) are easily recovered by successively solving

$$S_{22}v_2 = -S_{21}v_1$$
, $u_1 = Qv$ and $A_{22}u_2 = -A_{21}u_1$.

5.2. Adaptive refinement strategy

For an h-finite element adaptive scheme, there are several strategies to determine which elements should be refined. A usual one is the following: all the triangles T with $\eta_T \ge \theta \eta_{\rm M}$ are marked to be refined, where

$$\eta_{\mathrm{M}}^2 := \frac{1}{\# \mathscr{T}_h} \sum_{T \in \mathscr{T}_h} \eta_T^2$$

and $\theta \in (0, 1)$ is a parameter which can be arbitrarily chosen.

Our hp adaptive algorithm uses this maximum strategy to mark the triangles to be refined, with the additional consideration that at each step, for each marked triangle, it has to be decided whether to perform a p-refinement or an h-refinement. In the case of p-refinement, the degree p_T of the marked element is increased by one and the triangle is kept fixed. On the other hand, in the case of h-refinement, the marked element T is subdivided into four triangles, $T = \bigcup_{j=1}^4 T'_j$, and the degree is kept fixed in the new elements, i.e., $p_{T'_j} = p_T$. Moreover, the conformity of the mesh is preserved by means of a longest

edge subdivision strategy on the unrefined neighboring triangles (see [28]). Because of this, it happens that some elements not marked for h-refinement, are subdivided anyway into two or three triangles. Thus, in general, we will have that $T = \bigcup_{j=1}^k T'_j$ with k = 2, 3 or 4.

In order to decide whether to apply a p or an h refinement to a particular triangle, we follow the approach proposed in [16], which is based on the comparison of the current local estimated error with a prediction of this error obtained from the preceding step. If at the preceding step there was an h refinement leading to $T = \bigcup_{j=1}^{k} T'_{j}$, k = 2, 3, 4, then the prediction indicator is defined as follows:

$$\left(\eta_{T_j'}^{\text{pred}}\right)^2 := \gamma_h \left(\frac{\left|T_j\right|}{\left|T\right|}\right)^{p_T+1} \eta_T^2,$$

where γ_h is a control parameter to be determined. On the other hand, if at the preceding step there was a p refinement on the element T, then the prediction indicator is defined by

$$\left(\eta_T^{\text{pred}}\right)^2 := \gamma_p \eta_T^2,$$

where $\gamma_p \in (0, 1)$ is a reduction factor which is chosen arbitrarily. Finally, for elements neither p nor h refined at the preceding step

$$\left(\eta_T^{\mathrm{pred}}\right)^2 := \gamma_n \left(\eta_T^{\mathrm{pred}}\right)^2$$
,

where γ_n is a reduction or amplification factor also arbitrarily chosen. In all cases, we proceed to an h refinement of T when the error indicator η_T is larger than the prediction indicator η_T^{pred} and to a p refinement otherwise.

Altogether, we arrive at the algorithm shown in Table 1.

Table 1: Refinement algorithm

```
If \eta_T^2 \geq \theta \eta_{\rm M}^2 then  \text{if } \eta_T^2 \geq \left(\eta_T^{\rm pred}\right)^2 \text{ then}  subdivide T into 4 triangles T_j', 1 \leq j \leq 4 longest edge strategy to maintain mesh conformity  p_{T_j} := p_T   \left(\eta_{T_j}^{\rm pred}\right)^2 := \gamma_h \left(\frac{|T_j|}{|T|}\right)^{p_T+1} \eta_T^2  else  p_T := p_T + 1   \left(\eta_T^{\rm pred}\right)^2 := \gamma_p \eta_T^2  end else  \left(\eta_T^{\rm pred}\right)^2 := \gamma_n \left(\eta_T^{\rm pred}\right)^2
```

We set $\eta_T^{\text{pred}} := 0$ for all elements T on the initial triangulation, so that the first step is a purely h-refinement on all elements. Notice that this ensures that no triangle will have vertices lying on two different Γ_i on subsequent meshes (recall that this is useful for the procedure proposed to solve the generalized eigenvalue problem).

6. Numerical examples

We present in this section some numerical results which allow us to assess the performance of the proposed hp adaptive refinement strategy.

In all the numerical examples the control parameters appearing in the algorithm, have been chosen as follows: $\theta = 0.75$, $\gamma_h = 16$, $\gamma_p = 0.3$ and $\gamma_n = 2$.

The color palette, used in the figures, indicates the polynomial degree of each element.

6.1. Two concentric cylindrical tubes

In this first test we have taken two concentric cylindrical tubes with inner radio R_i and outer radius R_o (see Figure 2). The analytical solution written in polar coordinates (r, ϕ) is as follows:

$$\lambda_1 = \lambda_2 = \frac{1}{\pi} \frac{R_o^2 - R_i^2}{R_i^2 \left(R_o^2 + R_i^2\right)},$$

$$u_1 = \left(r + \frac{R_o^2}{r}\right)\cos\phi, \qquad u_2 = \left(r + \frac{R_o^2}{r}\right)\sin\phi.$$

We have taken $R_i = 1$ and $R_0 = 3$, so that the exact eigenvalue is $\lambda \approx 0.2546479$.

The mesh shown in Figure 2 has been used to initiate the adaptive process with quadratic finite elements in all triangles.

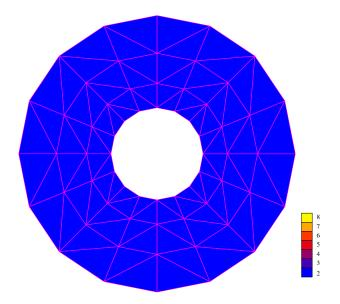


Figure 2: Concentric cylindrical tubes. Domain and initial mesh.

Figure 3 shows the meshes obtained with the adaptive *hp*-algorithm corresponding to steps 7 and 12 of the refinement process. The eigenvalue obtained at this last step with 101,781 degrees of freedom is $\lambda_h = 0.2546478$.

Since in this test we know the analytical solution, we have used it to compute the so called *effectivity indices*:

$$eff := \frac{|e|_{H^1(\Omega)}}{\eta_{\Omega}}.$$

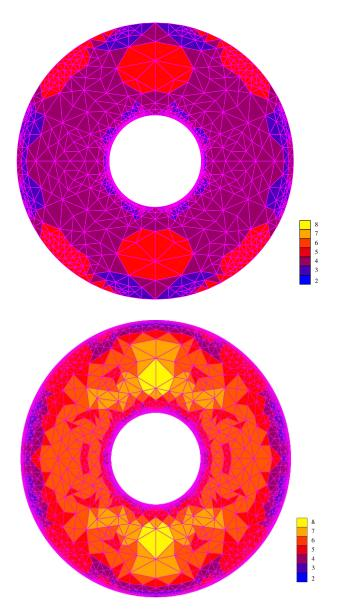


Figure 3: Concentric cylindrical tubes. Refined meshes: steps 7 (top) and 12 (bottom).

We report in Table 2 these indices at all the steps. The table also includes the total number of degrees of freedom N for each step. It can be seen from this table that the effectivity indices remain bounded above and below throughout the refinement process.

6.2. Rhomboidal tube within a rectangular cavity

In this test we consider a rhomboidal tube with side $2\sqrt{2}$ centered in a quadrilateral cavity of side length 8, as shown in Figure 4.

In this example the fluid domain has reentrant angles at the vertices of the tube. Because of this, the vibration modes involve eigenfunctions which are singular at these four points.

The initial mesh, again with quadratic elements, is shown in Figure 4. Figure 5 shows the mesh at step 22. Figure 6 shows a sequence of zooms of this mesh around one of the reentrant angles.

Table 2: Concentric cylindrical tubes. Effectivity indices

Step	N	eff
0	56	0.1115
1	133	0.1350
2	247	0.1403
3	452	0.1219
4	831	0.1419
5	1487	0.1938
6	2945	0.2155
7	5416	0.2621
8	10444	0.2261
9	17815	0.2320
10	32278	0.2259
11	56307	0.2430
12	101781	0.2210

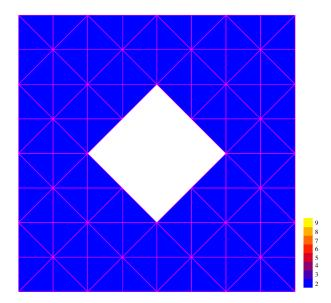


Figure 4: Rhomboidal tube. Domain and initial mesh.

It has been shown in [29, 30] that a proper combination of h and p refinement allows to obtaining a rate of convergence

$$|e|_{H^1(\Omega)} \le C \mathrm{e}^{-\alpha \sqrt{N}},$$

where N is the number of degrees of freedom in the finite element approximation. Figure 7 shows a plot of $\log \eta_{\Omega}$ versus \sqrt{N} , which shows that the estimated error η_{Ω} attains such an exponential rate in this problem.

No analytical solution is available in this case to verify if the actual error also attains an exponential rate of convergence. To provide some numerical evidence of such a behavior, we have estimated the error of the computed eigenvalues by using as 'exact' a more accurate approximation obtained by an extrapolation procedure. To do this, we have used the fact that the computed eigenvalues are expected to converge with a double order and we have determined the parameters λ , κ and α in the

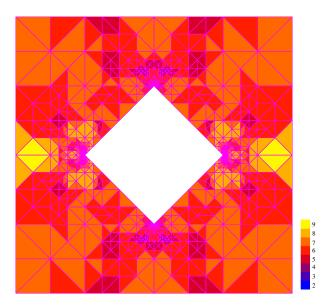


Figure 5: Rhomboidal tube. Refined mesh: step 22.

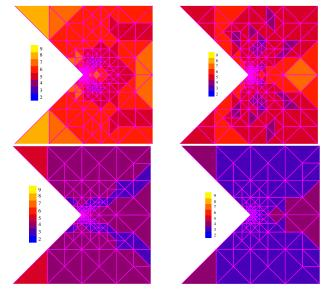


Figure 6: Rhomboidal tube. Refined mesh: step 22. Successive zooms

model

$$\lambda_h = \lambda + \kappa e^{-2\alpha \sqrt{N}},$$

by means of a weighted least-squares fitting. The weights have been chosen so that the most precise computed values λ_h play the more significant role in the fitting. Thus, we have obtained a value $\lambda = 0.07896$, which we have used to plot $\log |\lambda_h - \lambda|$ versus $N^{1/2}$. This plot is shown in Figure 8, where a linear dependence can be clearly seen for sufficiently large values of N. This is coherent with the expected exponential decay of the error with respect to the number of degrees of freedom.

6.3. A bundle of quadrilateral tubes

In this last example we have computed the main vibration mode (i.e., the mode with smallest eigenvalue) of a system closer to the actual applications: five square tubes immersed in a fluid occupying a rectangular cavity as shown in Figure 9.

Figure 10 shows the mesh obtained after 8 steps of the *hp*-adaptive scheme. Figure 11 shows the fluid velocity field computed from the pressure obtained at the last step. The arrows at the center of each tube show the directions of the tubes motion.

7. Conclusions

An hp finite element method has been proposed to compute the free vibrations of a bundle of tubes immersed in an incompressible fluid contained in a rigid cavity. Convergence and a-priori error estimates have been obtained for the hp-finite element approximation of this spectral problem.

An a-posteriori error indicator has been proposed and its reliability and efficiency have been rigorously proved. We have introduced an adaptive algorithm based on this indicator, which allows refining some of the elements and increasing the polynomial degree in others at each step.

The reported numerical experiments for different cavities and different shapes of tubes show the good performance of the error indicator and the adaptive scheme. Numerical evidence of the theoretically expected exponential convergence is also reported.

Acknowledgement

This work was partially supported by ANPCyT under grant PICT 2006-01307. The first author was partially supported by ANPCyT under grant PICT-2007-00910 and by Universidad de Buenos Aires under grant X007. The first and second authors are members of CONICET, Argentina. The third author was partially supported by FONDAP and BASAL projects, CMM, Universidad de Chile.

References

- [1] M. G. Armentano, The effect of reduced integration in the Steklov eigenvalue problem, M2AN Math. Model. Numer. Anal. 38 (2004) 27–36.
- [2] A. Bermúdez, R. Durán, R. Rodríguez, Finite element solution of incompressible fluid-structure vibration problems, Internat. J. Numer. Methods Engrg. 40 (1997) 1435–1448.
- [3] A. Bermúdez, R. Rodríguez, D. Santamarina, A finite element solution of an added mass formulation for coupled fluid-solid vibrations, Numer. Math. 87 (2000) 201–227.
- [4] C. Conca, A. Osses, J. Planchard, Asymptotic analysis relating spectral models in fluid-solid vibrations, SIAM J. Numer. Anal. 35 (1998) 1020– 1048.
- [5] C. Conca, J. Planchard, M. Vanninathan, Fluid and Periodic Structures, Masson, Paris, 1995.
- [6] H. J. P. Morand, R. Ohayon, Fluid-Structure Interaction, John Wiley & Sons, Chichester, 1995.
- [7] J. Planchard, Eigenfrequencies of a tube bundle placed in a confined fluid, Comput. Methods Appl. Mech. Engrg. 30 (1983) 75–93.
- [8] J. Planchard, M. Ibnou-Zahir, Natural frequencies of tube bundle in an uncompressible fluid, Comput. Methods Appl. Mech. Engrg. 41 (1983) 47–68.

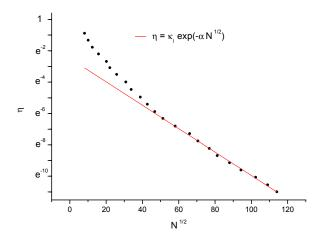


Figure 7: Rhomboidal tube. Estimated error curve.

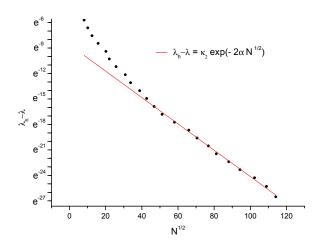


Figure 8: Rhomboidal tube. Error curve for the eigenvalue.

- [9] M. G. Armentano, C. Padra, A posteriori error estimates for the Steklov eigenvalue problem, Appl. Numer. Math. 58 (2008) 593–601.
- [10] R. G. Durán, C. Padra, R. Rodríguez, A posteriori error estimates for the finite element approximation of eigenvalue problems, Math. Models Methods Appl. Sci. 13 (2003) 1219–1229.
- [11] R. G. Durán, L. Gastaldi, C. Padra, A posteriori error estimators for mixed approximations of eigenvalue problems, Math. Models Methods Appl. Sci. 9 (1999) 1165–1178.
- [12] M. G. Larson, A posteriori and a priori error analysis for finite element approximations of self-adjoint elliptic eigenvalue problems, SIAM J. Numer. Anal. 38 (2000) 608–625.
- [13] C. Lovadina, M. Lyly, R. Stenberg, A posteriori estimates for the Stokes eigenvalue problem, Numer. Methods PDEs 25 (2009) 244–257.
- [14] M. Ainsworth, B. Senior, Aspects of an adaptive hp finite element method: Adaptive strategy, conforming approximation and efficient solvers, Comput. Methods Appl. Mech. Engrg. 150 (1997) 65–87.
- [15] M. Ainsworth, B. Senior, An adaptive refinement strategy for hp-finite element computations, Appl. Numer. Math. 26 (1998) 165–178.
- [16] J. M. Melenk, B. I. Wohlmuth, On residual-based a posteriori error estimation in hp-FEM, Adv. Comput. Math. 15 (2001) 311–331.

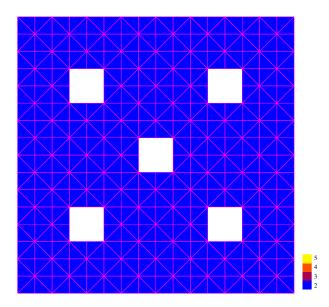


Figure 9: Bundle of quadrilateral tubes. Domain and initial mesh.

- [17] J. E. Tarancon, F. J. Fuenmayor, L. Baeza, An a posteriori error estimator for the *p* and *hp*-versions of the finite element method, Internat. J. Numer. Methods Engrg. 62 (2005) 1–18.
- [18] D. Boffi, M. Costabel, M. Dauge, L. Demkowicz, Discrete compactness for the hp version of rectangular edge finite elements, SIAM J. Numer. Anal. 44 (2006) 979–1004.
- [19] D. Boffi, Approximation of eigenvalues in mixed form, discrete compactness property, and application to hp mixed finite elements, Comput. Methods Appl. Mech. Engrg. 196 (2007) 3672–368.
- [20] M. Azaiez, M. O. Deville, R. Gruber, E. H. Mund, A new hp method for the -grad(div) operator in non-Cartesian geometries, Appl. Numer. Math. 58 (2008) 985–998.
- [21] R. Hiptmair, P. D. Ledger, Computation of resonant modes for axisymmetric maxwell cavities using *hp*-version edge finite elements, Internat. J. Numer. Methods Engrg. 62 (2005) 1652–1676.
- [22] J. Coyle, P. D. Ledger, Evidence of exponential convergence in the computation of maxwell eigenvalues, Comput. Methods Appl. Mech. Engrg. 194 (2005) 587–604.
- [23] P. D. Ledger, K. Morgan, The application of the hp-finite element method to electromagnetic problems, Arch. Comput. Methods Engrg. 12 (2005) 235–302.
- [24] I. Babuška, J. Osborn, Eigenvalue Problems, in: P. Ciarlet, J. Lions (Eds.), Handbook of Numerical Analysis, vol. II, North-Holland, Amsterdam, 1991, pp. 641–787.
- [25] P. Grisvard, Elliptic Problems in Nonsmooth Domain, Pitman, Boston, 1985.
- [26] I. Babuška, M. Suri, The p and h-p versions of the finite element method, basic principles and properties, SIAM Review 36 (1994) 578–632.
- [27] P. A. Raviart, J. M. Thomas, Introduction à l'Analyse Numérique des Equations aux Dérivées Partielles, Masson, Paris, 1983.
- [28] R. Verfürth, A Review of A Posteriori Error Estimation and Adaptive Mesh-refinement Techniques, Wiley & Teubner, 1996.
- [29] B. Q. Guo, I. Babuška, The h-p version of the finite element method. Part
 1: The basic approximation results, Comput. Mech. 1 (1986) 21–41.
- [30] B. Q. Guo, I. Babuška, The h-p version of the finite element method. Part2: General results and applications, Comput. Mech. 1 (1986) 203–220.




Figure 10: Bundle of quadrilateral tubes. Mesh at step 8

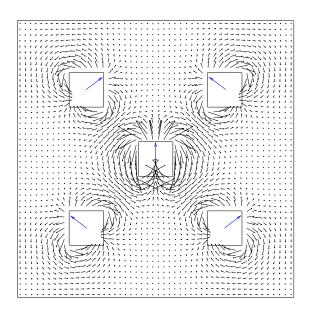


Figure 11: Bundle of quadrilateral tubes. Computed fluid and tubes velocities.

Centro de Investigación en Ingeniería Matemática (CI²MA)

PRE-PUBLICACIONES 2009

- 2009-08 Gabriel N. Gatica, Ricardo Oyarzúa, Francisco J. Sayas: Analysis of fully-mixed finite element methods for the Stokes-Darcy coupled problem
- 2009-09 RAIMUND BÜRGER, ROSA DONAT, PEP MULET, CARLOS A. VEGA: Hyperbolicity analysis of polydisperse sedimentation models via a secular equation for the flux Jacobian
- 2009-10 Fabián Flores-Bazán, Elvira Hernández: Unifying and scalarizing vector optimization problems: a theoretical approach and optimality conditions
- 2009-11 RAIMUND BÜRGER, RICARDO RUIZ-BAIER, KAI SCHNEIDER: Adaptive multiresolution methods for the simulation of waves in excitable media
- 2009-12 Alfredo Bermúdez, Luis Hervella-Nieto, Andres Prieto, Rodolfo Rodríguez: Perfectly matched layers for time-harmonic second order elliptic problems
- 2009-13 RICARDO DURÁN, RODOLFO RODRÍGUEZ, FRANK SANHUEZA: Computation of the vibration modes of a Reissner-Mindlin laminated plate
- 2009-14 Gabriel N. Gatica, Antonio Marquez, Manuel A. Sanchez: Analysis of a velocity-pressure-pseudostress formulation for the stationary Stokes equations
- 2009-15 RAIMUND BÜRGER, KENNETH H. KARLSEN, JOHN D. TOWERS: On some difference schemes and entropy conditions for a class of multi-species kinematic flow models with discontinuous flux
- 2009-16 Gabriel N. Gatica, George C. Hsiao, Francisco J. Sayas: Relaxing the hypotheses of the Bielak-MacCamy BEM-FEM coupling
- 2009-17 Iuliu S. Pop, Florin A. Radu, Mauricio Sepúlveda, Octavio Vera: Error estimates for the finite volume discretization for the porous medium equation
- 2009-18 Raimund Bürger, Kenneth H. Karlsen, Hector Torres, John D. Towers: Second-order schemes for conservation laws with discontinuous flux modelling clarifier-thickener units
- 2009-19 Maria G. Armentano, Claudio Padra, Rodolfo Rodríguez, Mario Scheble: An hp finite element adaptive scheme to solve the Laplace model for fluid-solid vibrations

Para obtener copias de las Pre-Publicaciones, escribir o llamar a: DIRECTOR, CENTRO DE INVESTIGACIÓN EN INGENIERÍA MATEMÁTICA, UNIVERSIDAD DE CONCEPCIÓN, CASILLA 160-C, CONCEPCIÓN, CHILE, TEL.: 41-2661324, o bien, visitar la página web del centro: http://www.ci2ma.udec.cl









CENTRO DE INVESTIGACIÓN EN INGENIERÍA MATEMÁTICA (CI²MA) Universidad de Concepción

Casilla 160-C, Concepción, Chile Tel.: 56-41-2661324/2661554/2661316 http://www.ci2ma.udec.cl





